


## Medical Evaluation of Spider and Varicose Veins



## A Comprehensive Sclerotherapy Training Course

This is a true comprehensive training course on Sclerotherapy consist of four Medical Manual, which constitute a Methodology or Medical Protocol in Sclerotherapy, It is practical and concise, It will guide you step by step, through the complete cycle of Sclerotherapy.

This methodology is based on the practical and objective experience of more than 30 years of many Doctors, therapists and administrators dedicated exclusively and entirely to the treatment of varicose veins, having treated thousands of patients of all nationalities and ethnicities in the U.S.

A Protocol Manual

A. Mendoza ARNP

Director Training Programas www.CopaVin.com

## **Sclerotherapy Manual No 1**

Of the Comprehensive Sclerotherapy Course



## Medical Considerations for the Evaluation of Spider and Varicose Veins

1st Medical Evaluation

Venous Map

Vascular Diagnostics Testing

The Second Medical Visit Considerations

Making Sclerotherapy Treatment Estimates

How to Prepare a Treatment Plan for Sclerotherapy

A. Mendoza, ARNP Director of Training Programs

### The First Medical Visit

## **Objectives of this Chapter:**

- Creating a specialized and integral medical record of the venous pathology.
- Becoming familiar with the physical exploration techniques of the lower-limb venous system for a fast and accurate diagnosis.
- Understanding, identifying and applying the multifactorial assessment scale for the lower limbs.
- Determining the vascular diagnosis tests to be applied to the venous pathology.
- Making the differential diagnosis of varicose disease.
- Classifying the patient per category for the purpose of facilitating the selection of the most adequate line of therapy.
- Determining the necessary information elements to include in the specialized medical record for the vascular insufficiency of the lower limbs.

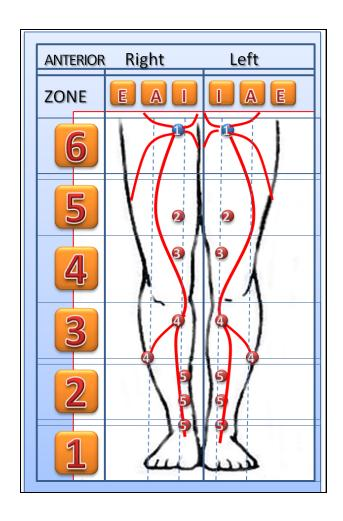
#### **Table of Contents**



CHAPTER	
1 Medical Evaluation for Varicose Veins	-42
The Eleven Steps of the First Visit	3-39
Physical Examination	10-12
Functional Tests	13-17
3D Venous Map	17-19
Venous Classification—Multifactor Scale	20-32
Differential Diagnosis of Varicose Veins LE	33-35
Managing Therapy Options of Varicose Veins	35-39
Charts and Summary of the First Medical Visit	40-42
2 The 3D Venous Map 43	3-69
Objective and Benefits of the Venous Map	43-45
Venous Map of the Lower Extremities	46-50
Procedure for Filling out the Venous Map	51-52
International Venous Classification (CEAP)	52-59
Varicose Veins Scale and Categories	60-64
Charts and Summary of the Steps for 3D Venous Map	65-69

#### **Venous Mapping**

- Representing or documenting the patient's venous pathology in graphical form.
- Identifying the affected areas and their anatomical interrelationship with the lower-limb vein and artery network.
- Acquiring the basic knowledge to represent the incompetent perforators.
- Using the documentation of the 3D Venous Map in order to apply the therapy estimate technique for each patient, which is a basic element for choosing the treatment technique.
- Establishing the venous map as a vehicle for controlling the therapy process, as well
  as for communication between the doctor and his or her therapists.



**CHAPTER** 

#### **Table of Contents**



129 130

136

140

3. Vascular Tests for Sclerotherapy	80
Types of Vascular Tests	82
Arterial Doppler	89
Steps for Arterial Doppler	93
Arterial Imaging	105
The How and Why of Venous Examinations	108
Techniques Used in the Examination	112
Deep Vein System	115
Superficial Vein System	118
Charts and Summary of Vascular Tests	121
4. The Second Medical Visit	125
Evaluating Test Results	126
Sclerotherapy Indications & Contraindications	127

Comprehensive Sclerotherapy Training Course

Results Derived from the Second Visit

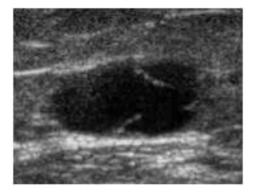
Charts and Summary of the Second Visit

Educating the Patient

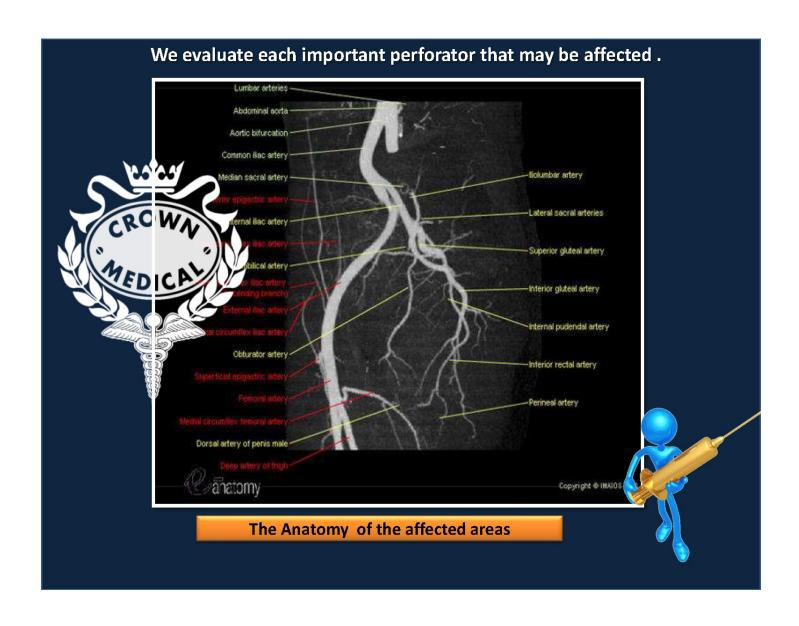
Informed Consent

#### **Vascular Testing**

- Knowing the different characteristics and non-invasive diagnostic tests for the study of vascular insufficiency of the limbs.
- Determining what the indications are for the Arterial Doppler and the Venous Doppler.
- Identifying what the indications are for vascular ultrasound, both arterial and venous.
- Recognizing the most frequent results of lower-limb vascular tests.
- Knowing the alert signs of the Arterial Doppler and the Venous Doppler.



### **Vascular Testing**



#### **Second Visit**

- Identifying the sequence of events or steps in the second visit by the varicose disease patient.
- Interpreting the results of vascular, venous and arterial tests.
- Establishing inclusion and exclusion criteria.
- Managing the expectations of the patient and the physician.
- Stating the informed consent requirements.



#### **Table of Contents**



CHAPTER PAGE

#### 5. How to Make Sclerotherapy Estimates

Importance of Estimates	145
Problems with the Estimates	148
Methodology for Making Estimates The Six Steps	150
Patient Index-Mathematical Formula	151
Therapist Index-Mathematical Formula	153
Estimate of Required Therapies  Mathematical Formula	158

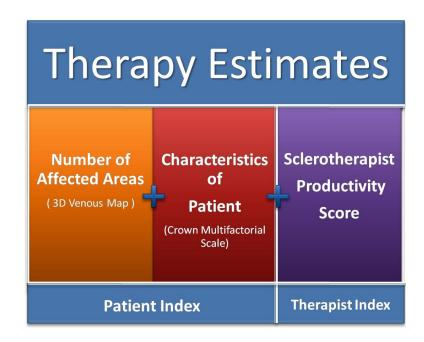
#### 6. Treatment Plan for Sclerotherapy

Elements to be Considered in the Treatment Plan	165
The 8 Steps for Developing the Treatment Plan	168
Goals to be Reached with Sclerotherapy	173
Pre-Sclerotherapy Recommendations	177
Summary Chart of the Treatment Plan	178

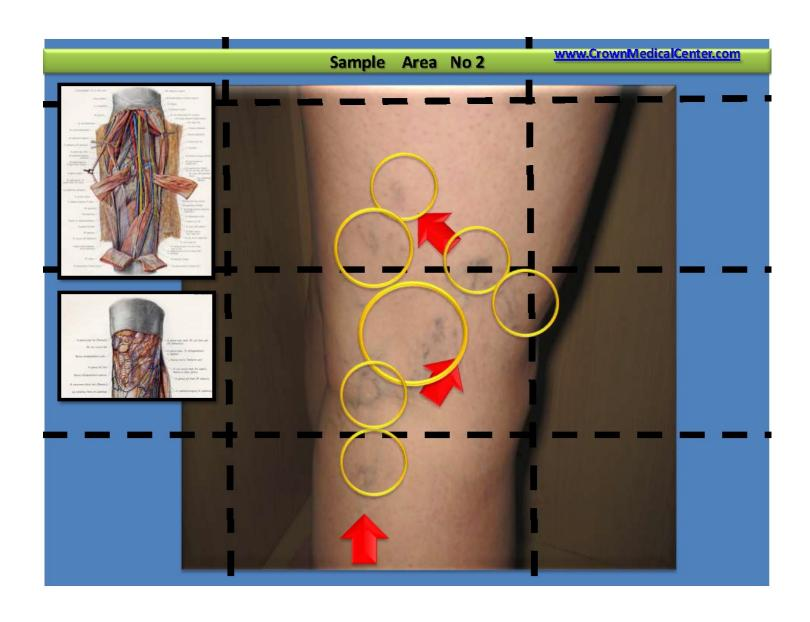
Comprehensive Sclerotherapy Training Course

#### **Sclerotherapy Estimates**

- Learning about the organizational, administrative and medical importance of therapy estimates.
- Recognizing the benefits to be obtained by calculating the estimates in terms of controlling sclerotherapy process.
- Identifying the main challenges that may arise when making sclerotherapy estimates.
- Knowing the main basis for making estimates.
- Learning the methodology for making sclerotherapy estimates.



## **Sclerotherapy Estimates**



#### **Treatment Plan**

- Identify all the elements that are taken into account for developing the sclerotherapy treatment plan.
- Learn the sequence and considerations while developing the treatment plan.
- Make a treatment plan.
- Variants of the treatment plan.
- Changes to the treatment plan.



#### **Table of Contents**



CHAPTER PAGE

#### 7. Medical Reference for Varicose Disease

	Anatomy and Physiology of the Vein System	181
	Deep Vein System	183
	Superficial Vein System	184
	Perforators	187
	Anatomical References	191
	The Endothelium and its Functions	195
	Physiology of the Vein System	199
	Pathophysiology of Varicose Veins	201
	Manifestations, Conditions and Complications	210
Effects	Photographic References/ Before & After—Side	216
	Graphic Summary of the Full Sclerotherapy Cycle	229

# Medical Reference for the treatment of Varicose Veins

- Briefly reviewing venous anatomy and physiology
- Knowing the characteristics of the venous system
- Briefly covering the functioning of veins and their endothelium
- Becoming acquainted with the physiopathology of varicose disease
- Classifying varicose veins and their relationship with the treatment
- Determining the clinical manifestations of varicose veins
- Making a differential diagnosis for varicose disease
- Being familiar with the complications of varicose veins

### SCLEROTHERAPY MANUAL TOC

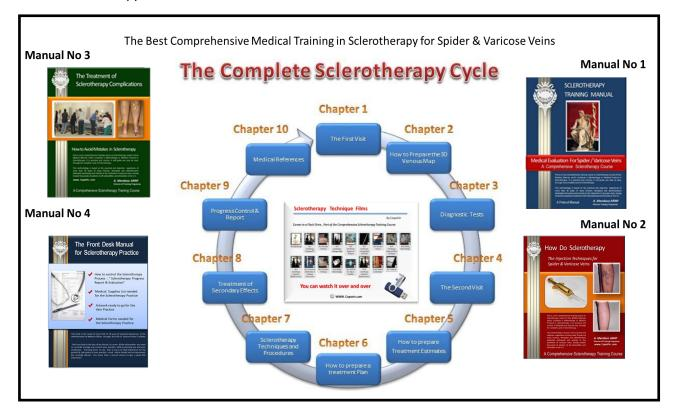


Crown Medical presents their Book, & Courses in the same logical order in which each task occurs when treating a patient's varicose disease. Each chapter tackles a milestone within the:

"The Scierotherapy Cycle"

## **Sclerotherapy Training Course**

Based on the practical experience of those who have been doing sclerotherapy for the past 30 Years, and ONLY sclerotherapy



**Manual No1**: *Medical Evaluation of Varicose Veins of the Lower Extremities* 175 pages divided into 6 chapters, Differential Diagnosis, Vascular Testing, Vein Classification, 2nd Visit, Treatment Plan and Treatment Estimate, Venous Mapping.

**Manual No2**: This manual teaches you *How to perform Sclerotherapy* for Varicose Veins of the Lower Extremities It is a 222 Pages Manual divided - into five Chapters It gives you a detail description on how to perform the actual injection, It gives you the Tips and Pearls of the practice, It teaches How to avoid common mistakes when preforming this procedure. It also gives you the Sclerotherapy protocol to follow when doing Sclerotherapy.

Sclerotherapy Injection Techniques Videos: A set of 10 videos explaining different topics of performing Sclerotherapy, Including the ATT technique, The seesaw technique etc. Included with the manual HOW TO DO SCLEROTHERAPY

Manual No 3: The Treatment of Sclerotherapy complication, A must have manual, for the person that practices Sclerotherapy. It teaches you How to avoid mistakes in Sclerotherapy. It is a 125 Pages divided - into 2 Chapters Which explain the different treatment of Sclerotherapy complications, and How to control the progress of the Sclerotherapy

**Manual No4:** The Front Desk Manual for the Practice of Sclerotherapy. It gives you all the basic Management Elements required to control and implement the Vein Practice, From Marketing Sample ready to go, to Medical Reference need for Sclerotherapy, To Medical Control Forms. Is like a management protocol manual that will save lots of headache.

## Advanced Sclerotherapy Seminar

www.CopaVin.com













CopaVin Medical Training



# A complete Sclerotherapy Training Course, that guides you Step by Step.



The Best Comprehensive Medical Training in Sclerotherapy for Spider & Varicose Veins, Manual No1 deals with all the front-end Medical Evaluation and Treatment Plan

A. Mendoza ARNP Director of Training Programas



Based on 30 Years of Experience Performing Sclerotherapy and only Sclerotherapy

#### Manual No 1

www. CopaVin .com

- All rights reserved
- Step by Step Sderotherapy Training Course
- 2.- A practical Approach
- The Business & Marketing side of Sclerotherapy.

